

LAKE COUNTY 2024 PRIMARY ELECTION TRAINING MATERIALS

WELCOME POLL WORKERS

"I pledge allegiance to the Flag of the United States of America, and to the Republic for which it stands, one Nation under God, indivisible, with liberty and justice for all."

Lake County Board of Elections & Registration

Michelle R. Fajman LeAnn J. Angerman Jerry Schmitt Genevieve Gasparovic Joel Rodriguez Ruthann Hoagland Andre Manzo James Oliver Director Assistant Director Election Administrator Assistant Election Administrator Registration Administrator Assistant Registration Administrator Chief Mechanic Assistant Chief Mechanic

Board Members

Kevin C. Smith Michael Brown Robert Tribble John P. Reed Michael Mellon



<u>**INSPECTORS**</u> PLEASE CALL ALL OF THE WORKERS AND INVITE THEM TO SET UP YOUR POLL LOCATION ON MONDAY.

This isn't about needing help. This is about a bipartisan process.

ELECTION SUPPLIES

This Black Bag Contains ELECTION Supplies.

PLEASE VERIFY THE CONTENTS OF THIS BAG PRIOR TO ELECTION MORNING.

CONTACT ELECTION BOARD AT 219-755-3795 IF BAG IS MISSING OR HAS INCORRECT SUPPLIES.

VOTING MACHINE TECHNICIAN NUMBERS ARE LISTED IN THE BLACK BAG (BEFORE ELECTION DAY CALL (219-755-3845)

FOR ALL OTHER CONCERNS CONTACT 219-755-3795

MUST Post Sample Ballots, Voter's Rights and Voting Instructions

Post Vote Here Signs, Stretch Rope from the Entrance to voting room, 50ft full length

Set up the Jet Pack/Mi-fi/Hotspot/Cradle-point, Printer and then Poll Pad (keep cell phones away)

Make sure to have at least 1-2 feet of space Between each unit

Turn on Poll Pad, Do a Test Print and Verify Zero Count

Make Sure there is a Clear Path to all Voting Machines

MEALS

- Make sure you make arrangements for food during the day.
 - Bring a lunch
 - Have someone bring you lunch to the door
 - Order takeout or a pizza

(Try to meet the delivery person at the door, they can't come in without credentials.)

LAKE COUNTY, INDIANA PRESENTS

INFINITÝ MICROVOTE VOTING SÝSTEM





MICROVOTE SUPPLIES WHAT TO LOOK FOR

VOTING MACHINE(S) MICROVOTE – INFINITY

PRECINCT BAG VOTING MACHINE PRINTER POLL PAD PRINTER POWER CORD FOR ALL PRINTERS VOTING MACHINE PRINTER CABLE (Silver, Already Attached) Two Stylus and an Extra Roll of Paper for Each Printer DOUBLE TALK BOX & HEADPHONES

*PRECINCT ENVELOPE (Large WHITE Envelope) START CARDS (Green) VOTE CARDS (Blue) TALLY CARDS(Red) (inside of the Tally Envelope) Note! Combined/Split precincts will have an encoder with charging Cable (See Encoder Manual in the Precinct Bag).

ON MONDAY START VOTING MACHINE SYSTEM

CHECK LUGGAGE TAG

SET UP MACHINE



CHECK BALLOT

PRINT ZERO TAPE

SET CARRYING BOOTH UP-RIGHT

USE A TABLE IF AVAILABLE



Do Not Place the Booth Under Direct Light or in view of a camera to ensure voter privacy. VVPAT (Voter Verifiable Paper Audit Trail) is a mechanism used in some electronic voting systems to provide a paper record so the voter can verify their selections in print prior to casting their ballot.

VVPAT will be used on some machines now with full implantation by July 1, 2024.



VVPAT needs to be located inside the privacy curtain on the right side.






TRY TO PLACE ALL CORDS AWAY FROM TRAFFIC AREAS

IF NECESSARY, TAPE DOWN ALL POWER CORDS THAT ARE IN TRAFFIC AREAS



ON MONDAY NIGHT START MICROVOTE VOTING SYSTEM

• TURN ON THE POWER • THE SWITCH IS LOCATED ON THE BACK OF THE VOTING PANEL ON THE **RIGHT HAND** SIDE



GREEN START CARD

INFINITY ENVELOPE This envelope must not be opened until a majority of the Precinct Officials are present This Package comains START CARD(S), VOTE CA	iai.
START CARD(S), VOTE CA AGION	
START CARD(S),VOTE C/ARAON ARAONS	
ndDistrict or Precinct	/
cutest at	/
us .	/

WHEN THE SCREEN GOES BLANK

LINE UP THE ARROWS, INSERT THE <u>GREEN START CARD</u> IN THE SLOT UNTIL IT STOPS AND THE SCREEN COMES ON

THAT SIGNALS THE CARD IS INSERTED ALL THE WAY IN THE SLOT.



FOLLOW THE DIRECTIONS DISPLAYED ON THE SCREEN

YOU WILL BE ASKED TO ENTER A PASSWORD LISTED ON INSPECTOR ENVELOPE TO ACTIVATE THE VOTING PANEL. USE THE GREY BUTTONS TO THE LEFT OF THE NUMBERS



ENTER THE SECURITY PASSWORD, THEN PRESS THE GRAY BUTTON TO THE LEFT OF THE WORD DONE

Passwords are in the inspector envelope in the inspector kit

CHECK BALLOT AND TEST PRINT


YOU WILL SEE SEVERAL CHOICES – CHECK BUTTONS, CHECK DISPLAY, SHOW BALLOT, PRINT ZERO PROOF, , START ELECTION, LIGHTEN DISPLAY, AND DARKEN DISPLAY

PRESS THE SHOW BALLOT BUTTON AND COMPARE THEM TO THE SAMPLE BALLOTS IN THE BLACK ROLLER BAG

WHEN AT THE LAST PAGE OF EACH BALLOT, PRESS THE RED CAST VOTE BUTTON TO RETURN TO THE MENU

PRESS THE PRINT ZERO PROOF BUTTON TO TEST THAT THE PRINTER IS WORKING CORRECTLY WHEN THESE STEPS ARE COMPLETED REMOVE THE GREEN CARD AND TURN OFF MACHINE






TUESDAY ELECTION DAY OPENING THE POLLS

- 1. Arrive at polling location between 5:00 and 5:30 a.m. Don't replace any workers until at least 6:10 a.m.
- 2. Swear in all Poll Workers if you've not already done so.
- 3. Check Ballot if not done on Monday, print Zero Proof Tape and place in white envelope #1 and start Election
- 4. Set up Jet Pack/Hot Spot/Cradle Point, Poll Pad Printer and then Poll Pad
- 5. Complete steps 1-4 in the Lavender Inspector Book.
- 6. Put up 50 Foot rope with "Chute Starts Here" sign
- 7. If you received ADA equipment at your polling place, be sure to install.
- 8. Announce opening of polls at 6:00 AM
- 9. Write down how many voters were in line when you OPENED/12:30PM/CLOSED. (FORM # PRE-1(Inspector Oath Book, STEP 6)



ON TUESDAY START MICROVOTE VOTING SYSTEM

• TURN ON THE POWER • THE SWITCH IS LOCATED ON THE BACK OF THE VOTING PANEL ON THE **RIGHT HAND** SIDE



WHEN THE SCREEN GOES BLANK

LINE UP THE ARROWS, INSERT THE <u>GREEN START CARD</u> IN THE SLOT UNTIL IT STOPS AND THE SCREEN COMES ON

THAT SIGNALS THE CARD IS INSERTED ALL THE WAY IN THE SLOT .



PASSWORD FOLLOW DIRECTION DISPLAYED ON THE SCREEN

YOU WILL BE ASKED TO ENTER A PASSWORD LISTED ON INSPECTOR ENVELOPE TO ACTIVATE THE VOTING PANEL. USE THE GREY BUTTONS TO THE LEFT OF THE NUMBERS



ENTER THE SECURITY PASSWORD, THEN PRESS THE GRAY BUTTON TO THE LEFT OF THE WORD DONE

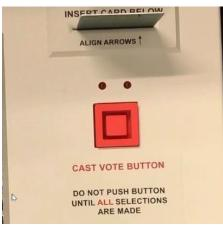
Passwords are in the inspector envelope in the inspector kit

NOW YOU ARE READY TO START THE ELECTION

- YOU WILL SEE SEVERAL CHOICES -BUTTON CHECK, DISPLAY CHECK, ZERO PROOF, LIGHTEN DISPLAY, DARKEN DISPLAY AND START ELECTION
- YOU MUST PRINT A ZERO PROOF, LEAVE GREEN START CARD IN, THEN PRESS THE START ELECTION BUTTON. MACHINE WILL NOT START ELECTION UNLESS YOU PRINT A ZERO PROOF TAPE FIRST. YOU WILL BE INSTRUCTED TO PRESS THE BUTTON NEXT TO START

WHEN INSTRUCTED BY THE PANEL, REMOVE THE GREEN CARD AND YOU ARE READY FOR VOTING



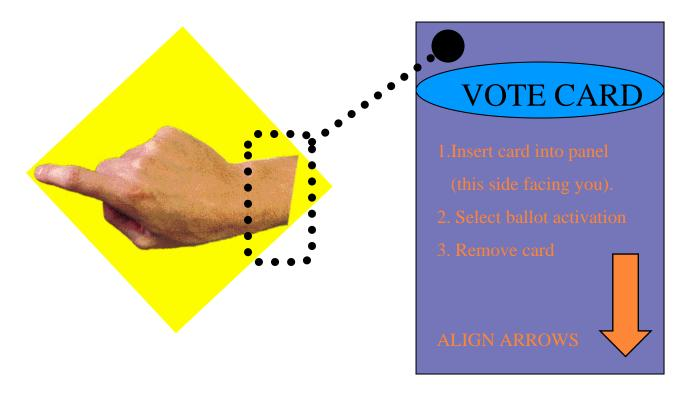


• REPEAT THIS PROCESS ON ALL THE VOTING PANELS AT YOUR PRECINCT

THE SCREEN WILL SHOW
"MODE: VOTING ENABLED"
RETURN THE GREEN START CARD TO WHITE ENVELOPE #1

ALL JUDGES WILL NEED A BLUE VOTE CARD

ATTACHED TO A WRIST COIL



KEEP COIL ON WRIST AT ALL TIMES,


NEVER ALLOW VOTER TO HANDLE THE VOTE CARD

MACHINE OPERATION BALLOT ACTIVATION

 ALIGN ARROWS
 INSERT THE BLUE
 VOTE CARD INTO THE VOTING PANEL,
 SELECT THE PARTY THE VOTER DECLARES

• WHEN THE BALLOT APPEARS ON THE SCREEN, <u>REMOVE</u> <u>THE VOTE CARD</u>

• ALLOW THE VOTER TO ENTER THE BOOTH



CAST VOTE

A VOTER MUST MAKE ONE SELECTION AND VIEW ALL PAGES

♦ AFTER ALL SELECTIONS HAVE BEEN MADE, PRESS THE BUTTON TO CONFIRM VOTE. THE TWO LIGHTS ABOVE THE RED CAST VOTE BUTTON WILL COME ON.

♦ THE VOTER WILL PUSH THE CAST VOTE BUTTON TO RECORD THEIR VOTE.

♦ AFTER THE VOTER PUSHES THE CAST VOTE BUTTON. THE VOTER WILL HEAR A BEEP.

♦ (THANK YOU) WILL BE DISPLAYED ON THE SCREEN. INDICATING THE VOTE HAS BEEN RECORDED.

INTRODUCING THE POLL PAD, HOTSPOT/JETPACK, AND PRINTER



Lake County Board of Elections Lake County, IN

Michelle R. Fajman, Director

Do not un-seal Poll Pad envelope until Tuesday Morning. Both Parties must be present.

TURNING ON THE HOTSPOT/JETPACK

Hotspot/Mifi

- Connect the Hotspot/Mifi to a power source and hold the Power button (typically on the top edge of the device) for approximately 5-8 seconds until you see the device activate.
- 2. Reposition the location of the Hotspot/Mifi to maximize your connectivity level. Check the number of bars on the home screen to determine signal strength.





TURNING ON THE HOTSPOT/JET PACK

Cradlepoint

1. Screw the 2 or more rabbit ears into the Cradlepoint and connect it to a power source



IF YOU ARE HAVING CONNECTIVITY ISSUES WITH YOUR POLL PADS, CONTACT THE COUNTY OFFICE FOR GUIDANCE

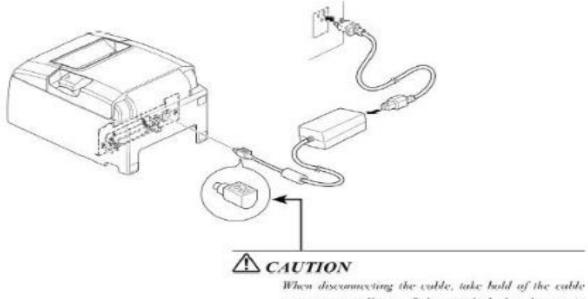
PRINTER SETUP

Election Day Printer Setup

Step 1 - Position the Printer and Poll Pad on the table.

Step 2 - Connect the Printer power cord.

- (1) Connect the AC adapter to the power cord.
- (2) Connect the AC adapter to the connector on the printer.
- (3) Insert the power cable plug into an AC outlet.

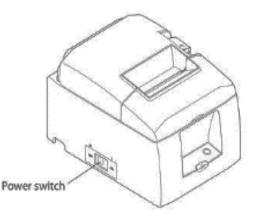


When disconnecting the cuble, take hold af the cuble connector to pull it out. Releasing the lock makes it easy to disconnect the connector.

Pulling the cable excessively could curve domage to the connector.

PRINTER SETUP

Step 3 - Turn Printer ON (switch on left side of printer). The power lamp on the front control panel will light Green and the Printer and Poll Pad will connect to each other automatically.



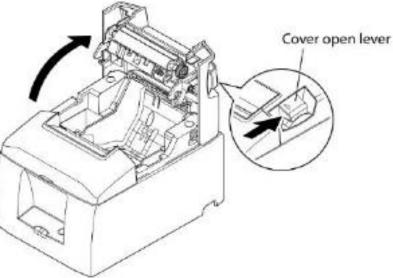
CHANGING PAPER ON THE PRINTER

Changing Paper in the Poll Pad Printer

The Printer will be distributed with a full roll paper at the start of the day and will process approximately 1,000 voters. The printer is designed for "drop in" paper loading. To change the paper:

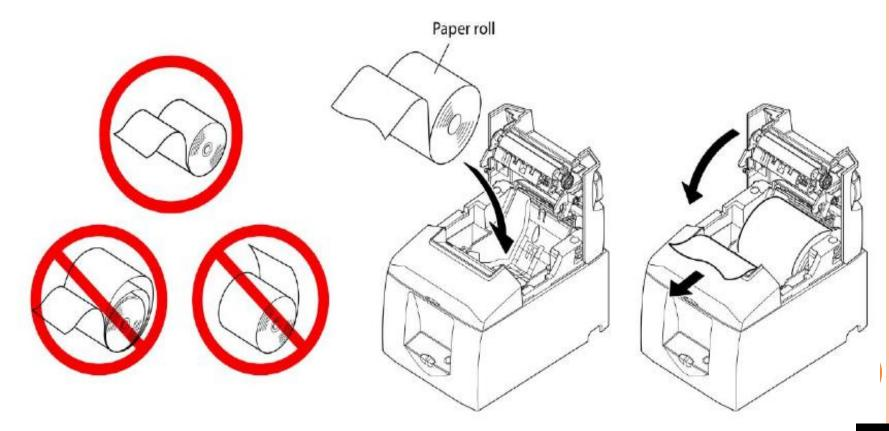
Step 1 - Push the cover access lever on the top of the printer backwards in the direction of the arrow and lift the printer top upwards.

Remove and discard the remaining paper & plastic spindle.



CHANGING PAPER ON THE PRINTER

Step 2 - Release the leading edge of the new paper roll and place in the printer. The paper should feed under the roll and then up towards the top of the printer. Pull the leading edge of the paper towards you and close the cover.



POLL PAD SETUP UNPACKING THE IPAD



- 1. IPAD
- 2. IPAD STAND
- 3. ID TRAY
- 4. 2 STYLUS PEN
- 5. PLUGS AND WIRE

TURNING ON THE HOTSPOT/JET PACK

SETTING UP THE VERIZON JETPACK HOTSPOT



Signal Strength

Connected Device Counter

When connected, the Hotspot display will look a lot like a cell phone display. Make sure the hotspot has a good signal. If not, try moving it to a different location in the room, perhaps near a window. The hotspot will work reliably within 80' +/- of the Poll Pads.

Tap the **Power Button** to "wake up" the Hotspot screen if you need to confirm connectivity during the day.

POLL PAD SETUP

TURN ON THE IPAD PRESS THE HOME KEY TO UNLOCK





POLLWORKER LOGIN: USER NAME AND PASSWORD WILL BE INCLUDED IN THE INSPECTOR KIT IN THE ENVELOPE WITH POLL WORKERS NAMES

POLL PAD SETUP
USER NAME AND PASSWORD

ENTER POLLWORKER CREDENTIALS X	USER NAME AND PASSWORD
Republican Sign In	
j Sign in	
Username Password	
	ENTER POLLWORKER CREDENTIALS X
	Donublinger Circe In
	Republican Sign In
qwertyuiop 🛛	rep
a s d f g h j k l Next	Username Password
.7123	
ENTER POLLWORKER CREDENTIALS X	
Democrat Sign In	
Username Password	
	ENTED DOLUMODIVED ODEDENTING
	ENTER POLLWORKER CREDENTIALS X
	Democrat Sign In
1 2 3 4 5 6 7 8 9 0 X	dem sign in
	Username Password
.7123	

POLL PAD VERIFY YOUR CHECK-IN COUNT IS AT ZERO

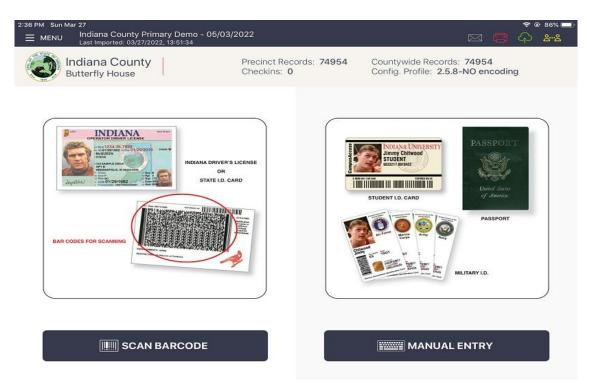


Lake County Training Location Precinct Records: 354393 Checkins: Countywide Records: 354393 Config. Profile: General - Encoding

LAKE COUNTY

Training Election – "Election Year" "Day of Election" "Precinct Location"

GET STARTED



- 1. Ask the voter for their Photo ID and inspect it to ensure it meets voting standards.
 - 2. If it is an Indiana Driver's License or Photo ID, place it in the ID tray with the barcode facing the camera, then tap "Scan Barcode."
- 3. Once scanned, the pad should take you directly to the Address Confirmation page for the voter. (If the pad gives you a list of voters, locate the correct one and tap on it to bring you to this page.

Has the Voters Addres	s Changed?
Jacobs, Jason A	
06/19/1983	ADDRESS UNCHANGED
Precinct 101, Split 001	
Verify the Voters Address Above.	ADDRESS CHANGED

1. Ask the voter if the address on the Poll Pad is correct. If so, choose "ADDRESS UNCHANGED" to move forward to the Voter Confirmation page.

a. <u>IF the voter has moved or changed their name, choose "ADDRESS</u> <u>CHANGED." The Poll Pad will then notify you the voter will need to</u> <u>complete the VRG 4/12 form and a VRG-11 form to update their</u> <u>information after the election. Choose "Continue" on this page to advance to</u> <u>the Voter Confirmation page.</u>

1. On the Voter Confirmation page, select "Accept" in the top right corner to move forward.



VOTER MUST SELECT PARTY AFFILIATION

For Primary Elections, Turn the Poll-Pad to the Voter and allow the Voter to select their Party Affiliation by tapping the button only one time. The voter will then select "Accept".

Indiana County Butterfly House	PARTY SELECTION	GO BACK	ACCEPT
Choose you	r party and tap Accept butto	n to continue.	
Democratic		Republican	

1. The Voter will then Sign the Poll-Pad and affirm his or her selection to the prior page is correct. The Voter will then select "Done Signing."



2. Turn the Poll Pad back to you (the Clerk) and compare the voter signature from the Poll Pad with the one on file then select "Submit" to complete processing of the voter.

Indiana County Butterfly House POLL WORKER CONFIR	MATION START OVER SUBMIT
CONFIRM THE VOTER'S	INFORMATION
Jason A Jacobs	for a for
Precinct: 101 DOB: 06/19/1983 Split: 001 Status: Active	Signature on File
Ballot Style: 101 001 DEM	Signature on Election Day

1. You will receive confirmation that the voter has been processed, and a voter slip will generate from the Bluetooth Printer. Give this slip to the Poll Judge, who will accompany the voter to the voting booth.



POLL PAD

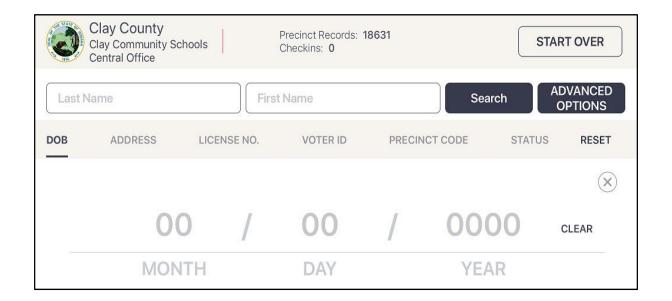
MANUAL SEARCH

For voters with a Passport or Military ID (or the license does not scan, you can perform a Manual Search by selecting that button from the Main Screen.

You may enter a few letters of the voter's last name, then a few letters of the first name, then press "Search" to bring up all matching options. You can then scroll the screen upwards to find the voter match. Tap on the voter's name to advance to the Address Confirmation screen.

	Your Co	iunty munty Chur	10.0618	Precenct Re Checkins	nords, 256	209			START O	No Arts
WAS	2	6	GEO		0	SE/	ARCH		WANCED ARCH	0
Wa	A/1014	, George				Presented Service				
à	w	Ē	Ř	Ť	Ŷ	ů	i.	ō	P	
Ä	s	D	Ē	G	н	J	к	L		iearch
+	z	x	с	v	в	N	м	1	?	٠

On the Manual Search screen, you may also select "Advanced Options" and choose to enter other information, such as Date Of Birth to further narrow down the options to find the correct voter.



IF YOU CANNOT LOCATE A VOTER ON THE POLL PAD, CONTACT YOUR COUNTY OFFICE FOR GUIDANCE.

When a voter is found, please follow pages 52 to 56.

THE HELP AMERICA VOTE ACT

Is a Federal Law requiring each polling place to be accessible to elderly voters and voters with disabilities.

- 1. Polling places should have accessible parking and obstructions to entrances should be removed.
- 2. Poll workers should never assume a voter wants assistance.
- 3. Be aware that dogs assisting people with disabilities must be admitted into the polling place.

PEOPLE WITH DISABILITIES CAN BRING SOMEONE TO THE POLLS TO ASSIST THEM IN THE VOTING BOOTH, OR THEY MAY REQUEST THE BIPARTISAN JUDGES TO ASSIST THEM (FORM PRE-3)



AFFIDAVITS OF VOTER ASSISTANCE State Form 28192 (R9 / 11-15) Indiana Election Division (IC 3-11-9-2, 3-11-9-3)

(PRE-3)

INSTRUCTIONS: Complete PART A or PART B - NOT BOTH. Return completed form in PRE-15 envelope.

	RT A		AFFIDAVIT OF PERSON	DESIGNATED TO ASSIST A VOTER						
Α	INST	TRUCTIONS:	1. This affidavit must be completed BEFORE	E the voter enters the voting booth at the polls or to cast an absentee ballot.						
A A		The person who has been designated by a voter to assist the voter in the voting booth because of a disability (or the voter's inability to read or write English) must sign the attidavit.								
A A		The voter may designate a person of voter's choice, other than the voter's employer, an officer of the voter's union, or an agent of the voter's employer or union.								
A A		4. The precinct election board will keep this atfidavit and return it with the other election supplies at the end of the day.								
A	State	of Indiana,	County:							
A	I, the	undersigned, affi	irm that to the best of my knowledge, the voter,	(Name of Voter) , whom I assist in voting:						
A			ability as defined in IC 3-5-2-50.2 (or is unable assistance in voting at this election.	to read or write English); and						
	NOT	E: This must be s	subscribed and sworn to before a person author	rized to administer oaths within Indiana, such as the precinct inspector.						
Α	Signa	ture of Person Assis	iting Voter	Printed Name of Person Assisting Voter						
Α		Su	ubscribed and sworn to before me, this	day of, 20						
Α	Signa	ture of Person Admi	nistering Oath	Title						
PAF	RT A		IF THIS SECTION HAS BEEN	FILLED OUT, DO <u>NOT</u> FILL OUT PART B.						
PAF	RT B		AFFIDAVIT OF THE TW	O JUDGES ASSISTING A VOTER						
В										
BB	INST	TRUCTIONS:	 This affidavit must be completed and sign booth at the polls. 	ed by the two (2) election judges BEFORE the voter enters the voting						
B			 The judges may assist any voter in marking the voter's ballot if the voter does not wish to designate a person of the voter's choice to assist the voter. 							
B	3. Only those voters who require assistance because of a disability (or the voter's inability to read or write English) may									
			 Only those voters who require assistance be assisted by the judges in the voting bo 							
В			be assisted by the judges in the voting bo							
B B	State	of Indiana,	be assisted by the judges in the voting bo	oth.						
B B B B			be assisted by the judges in the voting bo 4. The precinct election board will keep this	oth. affidavit and return it with the other election supplies at the end of the day.						
B B B	1, the 1. Is 2. H	a voter with a dis	be assisted by the judges in the voting bo 4. The precinct election board will keep this County:	oth. affidavit and return it with the other election supplies at the end of the day. (Name of Voter) to read or write English);						
вввв	I, the 1. Is 2. Hi 3. D	a voter with a dis as requested my a oes not wish to de	be assisted by the judges in the voting bo 4. The precinct election board will keep this County: irm that to the best of my knowledge, the voter, ability as defined in IC 3-5-2-50.2 (or is unable assistance in voting at this election; and esignate a person to assist the voter in voting u	oth. affidavit and return it with the other election supplies at the end of the day. (Name of Voter) to read or write English);						
B B B B B	I, the 1. Is 2. Hi 3. Di NOT	a voter with a dis as requested my a oes not wish to de	be assisted by the judges in the voting bo 4. The precinct election board will keep this County: irm that to the best of my knowledge, the voter, ability as defined in IC 3-5-2-50.2 (or is unable assistance in voting at this election; and esignate a person to assist the voter in voting u	oth. affidavit and return it with the other election supplies at the end of the day. (Name of Voter) to read or write English); nder IC 3-11-9-2.						
вввв	I, the 1. Is 2. H 3. D NOTI Signa	undersigned, affi a voter with a dis as requested my a oes not wish to de E: This must be a	be assisted by the judges in the voting bo 4. The precinct election board will keep this County: irm that to the best of my knowledge, the voter, ability as defined in IC 3-5-2-50.2 (or is unable assistance in voting at this election; and esignate a person to assist the voter in voting u	oth. affidavit and return it with the other election supplies at the end of the day. (Name of Voter) to read or write English); nder IC 3-11-9-2. rized to administer oaths within Indiana, such as the precinct inspector.						
B B B B B B B B	I, the 1. Is 2. H 3. D NOTI Signa	a voter with a dis as requested my a ces not wish to de E: This must be s ture of Judge ture of Judge	be assisted by the judges in the voting bo 4. The precinct election board will keep this County: irm that to the best of my knowledge, the voter, sability as defined in IC 3-5-2-30.2 <i>(or is unable</i> assistance in voting at this election; and esignate a person to assist the voter in voting u subscribed and sworn to before a person author	oth. affidavit and return it with the other election supplies at the end of the day. (Name of Voter) to read or write English); nder IC 3-11-9-2. rized to administer oaths within Indiana, such as the precinct inspector. Printed Name of Judge Printed Name of Judge						
вввв	I, the 1. Is 2. Hi 3. Do NOTI Signa Signa	a voter with a dis as requested my a ces not wish to de E: This must be s ture of Judge ture of Judge	be assisted by the judges in the voting bo 4. The precinct election board will keep this County: I'm that to the best of my knowledge, the voter, ability as defined in IC 3-5-2-80.2 (or is unable assistance in voting at this election; and esignate a person to assist the voter in voting u subscribed and sworn to before a person author ubscribed and sworn to before me, this	oth. affidavit and return it with the other election supplies at the end of the day. (Name of Voter) to read or write English); nder IC 3-11-9-2. rized to administer oaths within Indiana, such as the precinct inspector. Printed Name of Judge						

49

PRECINCT POLL INSPECTORS THE INSPECTOR MANAGES THE POLLING PLACE

The inspector shall ask voters to provide photo ID.

Challenge voters and accept challenges.

The inspector picks up election supplies on the Saturday prior to election.

The inspector administers the oath to all poll workers (PRE-1,

Lavender Precinct Oath Book)

The inspector announces the opening and closing of the polling place.

Accompanied by the judge of the opposite political party, the inspector returns all election supplies at the drop off site.

The Inspector makes sure the CERTIFICATE OF EXPENSE is filled out and signed by the Poll Workers.

NO ONE IS ALLOWED IN POLLING PLACE WITHOUT CREDENTIALS



WHO IS ALLOWED IN THE POLLING PLACE WITH CREDENTIALS

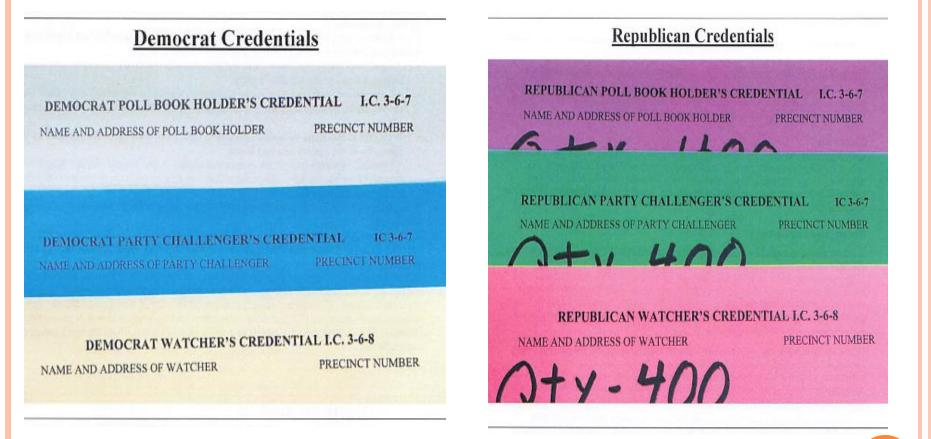
COUNTY OF LAKE]	Date	5/7/2024
	is 1	nereby appointed to serve a
Deputy Election Co Voting Machine Me Member Absent Vo	echanic Cou	cial Messenger urier / Counter ction Board Member
and is to be admitted to Election.	any polling place for the second s	Primary Tech & Helpine Level C-Brown
	d	
State of Indiana, and that I	the United States of America will faithfully, honestly an an Elections, to the best of n	d impartially discharge m
Subscribed and sworn to bel	fore me thisday of	
		Notary

WHO IS ALLOWED IN THE POLLING PLACE ?

Voters casting ballots (and children under 18 with the voter). Precinct election officials (inspectors, judges, poll clerks...). An individual authorized to assist a voter in voting. (Can not be a union rep, or the voter's employer).

If the voter requests assistance, but does not designate someone to help them, both Judges must accompany the voter into the voting booth and assist the voter.

A person providing assistance to a voter (including Judges), must complete the Affidavit of Voter Assistance (PRE-3), before entering the voting booth. PARTY WATCHERS, POLL BOOK HOLDERS, CHALLENGERS AND PEOPLE WITH MEDIA CREDENTIALS. DESCRIPTIONS DUTIES/RULES FOR EACH ARE FOUND IN THE 2024 INDIANA ELECTION DAY HANDBOOK

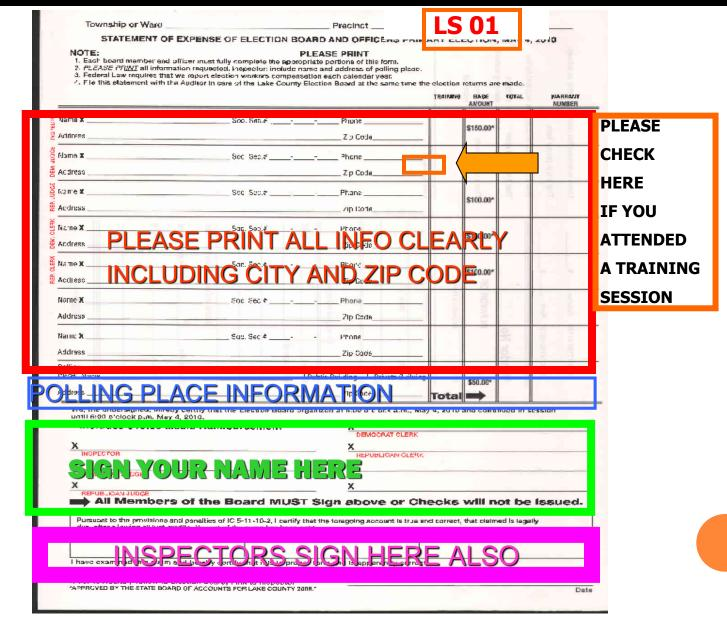


NEW 2024 POLLWORKER PAY SCALE


2024 POLLWORKER PAY SCALE								
POSITION	BASE PAY	TRAINING	Republican Judge Assist Inspector to Drop-Site	TOTAL				
INSPECTOR	210	30		240				
DEM JUDGE	145	30		175				
REP JUDGE	145	30	25	200				
CLERKS	145	30		175				

IF THE REPUBLICAN JUDGES RETURN THE ELECTION SUPPLIES WITH THE INSPECTOR AND SIGNS THE RETURN SHEET, THEY WILL RECEIVE AN ADDITIONAL \$25 IN PAY

STATEMENT OF EXPENSE



CHECKS WILL BE MAILED ON June 13, 2024



I have examined this claim and pertity as follows:

That it is in proper form,

That it is duly authenticated as required by law.

That it is based upon

contract statutory authority

That it is spparently

y correct incorrect

County Auditor

Board of County Commissioners

Werrant No. lesued in payment

Auditor

HANNING THE REAL

STATEMENT OF EXPENSE

IF YOU DO NOT CORRECTLY FILL IN THE STATEMENT OF EXPENSE SHEET YOU WILL DELAY PAYMENT FOR <u>ALL</u> YOUR WORKERS.

DO NOT RELY ON THE INSPECTOR TO FILL OUT YOUR PAY INFORMATION. IT IS <u>YOUR</u> RESPONSIBILITY!

REMEMBER YOUR CHECKS ARE MAILED TO THE ADDRESS ON THE CLAIM **FULL SS# REQUIRED NOT JUST LAST 4**.

Proof of Residency Additional Documentation

Who is required to show additional documentation, beyond a photo ID?

- This requirement applies to voters who registered to vote by mail for the first time in Indiana
- If a voter is required to show additional documentation, this will be noted on the poll book

Examples of Acceptable Documents

- Indiana Driver's License or ID card with current address=DL
- ✓ Current Utility Bill=UB Paycheck=PY
- ✓ Bank Statement=BY Governm

Government Document=GD

- ✓ Government Check=GV
- IF VOTER HAS NO DOCUMENTATION AND/OR SIGNS POLL LIST, VOTER MUST VOTE PROVISIONAL BALLOT

<u>AUDIT YOUR NUMBERS</u>

THIS IS MANDATORY

Using the PRE 16 form to audit your precinct Note: discrepancies throughout the day, all discrepancies should be noted on the pre-16

Check the number of check-ins on the Poll pad, then ask the judge how many people have voted on the machines. Add the machine numbers together to see if they match the Poll Pad check-ins.

Write it down on the PRE-16 form. If they don't match, you'll need to find out why. Maybe you had someone leave without voting or someone voted Provisional. If so, please write why the numbers didn't match.

PRE-1	6
PART	1

INSPECTOR AND JUDGE'S REPORT OF TOTAL NUMBER OF VOTES CAST ON ELECTRONIC VOTING SYSTEMS IN PRECINCT / VOTE CENTER AND NUMBER OF VOTERS WHO RECEIVED BALLOT AT PRECINCT / VOTE CENTER AS INDICATED BY SIGNING POLL LIST OR EPOLLBOOK Blate Form 20529 (R2 / 8-23)

(PRE-16)

Indiana Election Division (IC 3-12-3.5-8(d))

INSTRUCTIONS: This form is used in a precinct / vote center that uses an electronic voting system. After the polls close, each electronic voting system in a precinct / vote center has been secured, and the paper vote total printouts have been obtained, the inspector and the judge of the opposite party shall record the number of votes cast on all electronic voting systems located within the precinct / vote center. Use the work sheet on the reverse side of this form.

The inspector and judge shall also record the number of voters who have received a regular ballot by signing in at the polls, according to the paper poll list or ePollbook for the precinct / vote center and shall determine if there is a difference between the two numbers. Voters receiving a provisional ballot should not be included in this total.

If there is a difference between the total number of votes cast on the electronic voting system and the number of individuals who signed the poll list, then the inspector and judge shall use this form to report the discrepancy to the county election board, including any reasons for the discrepancy, if known. The inspector and judge shall return this form to the county election board with the certificates stating the total number of votes that each candidate received for each office and the votes on each public question.

REPORT OF DISCREPANCY BETWEEN THE NUMBER OF VOTES CAST IN THE PRECINCT / VOTE CENTER AND THE NUMBER OF VOTERS WHO RECEIVED A BALLOT FOR THIS PRECINCT / VOTE CENTER, ACCORDING TO THE POLL LIST OR EPOLLBOOK

Precinct, if applicable: _____ Name of Polling Location or Vote Center: _

To the _____County Election Board:

We, the undersigned, report the following as required by Indiana Code 3-12-3.5-8:

- We are the duly appointed and acting inspector or judge [or judges] of the opposite political party from the inspector, or are designated under the county voter center plan to perform the duties of the inspector or judge of the precinct polling location or vote center named above.
- Based on the vote total printouts for each electronic voting system used in the precinct / vote center, the total number of votes cast on all electronic voting systems is _____.
- Based on the poll list OR electronic poll book (ePollbook) for this precinct / vote center, the number of voters who received a regular ballot for this precinct / vote center is _____. Do not include provisional ballot voters in this total.

The discrepancy between the number in (2) and the number in (3) is ______.

5) The reasons for this discrepancy, if known, are set forth on the reverse of this form.

SIGNED, THIS THE _____ DAY OF _____ , 20

Signature of Inspector

Printed Name of Inspector

Signature of Judge of Opposite Party

Printed Name of Judge of Opposite Party

If additional Judges of the Opposite Political Party are completing this report, insert the printed names and signature of those individuals below:

Signature of Judge of Opposite Party

Printed Name of Judge of Opposite Party

Signature of Judge of Opposite Party

Printed Name of Judge of Opposite Party

Pre-16 Part 2

	Votes Cast on Elec	tronic Voting System	Electronic or Paper Poll Lists – Voters Receiving Ballots*			
	Machine Number	Number of Voters	Precinct Name or ePB Number	Number of Voters		
1.						
2.						
3.						
4.						
5.						
6.						
7.						
8.						
9.						
10.						
11.						
12.						
13.						
14.						
15.						
Total						

Machine Number may be the precinct assigned to the voting system, may be an asset tag used by the county, or another tracking method. If using a paper poll list, the name may be the name of the precinct. If using an ePollbook, the name may be the precinct, asset tag number, or another tracking method used by the county. Please contact your county election board for more instruction.

*Do not include provisional ballot voters who signed the poll list in this number!

DISCREPANCIES OR PROBLEMS

Please describe in detail any discrepancies or problems, such as the use emergency ballots, voting system and others specifying the voter's' individual precinct.

DOCUMENT THESE DISCREPANCIES OR PROBLEMS AS THEY OCCUR BELOW.

THE ONE WHO GOT AWAY

When a Voter leaves the booth without "casting" their ballot, The Poll Workers must attempt to alert the Voter.
If unable to do so, or the Voter declines to return,
the Inspector and BOTH Judges must complete the process by pressing the "CAST VOTE" button.

There is a new form in your Inspector booklet (**PRE-9**) that must be signed to document this occurrence by the Inspector and Judges.



FOR E-POLL PAD ERRORS ONLY							
An individual who VC	knowingly makes	a false statement by signing a poll list	or by falsely indicating the individual's name.	voter ID #, or re COUNTY	isidence address commits a	Level 6 Felony as provided by IC3-14-2-11. PRECINCT #	
NAME OF VOTER	PARTY	SIGNATURE OF VOTER	ADDRESS OF VOTER	DOB	DL#/LAST 4 SSN	REASON	
Joel Rodriguez		-~~	5555 Northcote Ave	12/23/7	1 2222	not in IPad	

THE ONE WHO HAD TO WAIT

LONG LINES

There's another new form where the Inspector needs to write down how many voters were in line at: 6:00 a.m., 12:30 p.m. and 6:00 p.m.

It is Step 6 and it will be found in in your Inspector Booklet. Make sure you fill it out!! (PRE-1, INSPECTOR OATH BOOK), STEP 6



VALID ID'S FOR VOTING PURPOSES IN INDIANA

<complex-block>

These ID'S ARE VALID for voting purposes in Indiana.

PHOTO ID MUST MEET 4 CRITERIA TO BE ACCEPTABLE FOR VOTING PURPOSES. IT MUST:

- 1. Display the voter's photo
- 2. Display the voter's name, and the name must conform to the voter registration record
- Display an expiration date and either be current or have expired sometime after the date of the last General Election 11/8/2022
- 4. Be issued by the State of Indiana or the U.S. government
- 5. POLL WORKER SHOULD NOT BE CHECKING FOR ADDRESS

Office of the Indiana Secretary of State

www.in.gov/sos

THESE ID'S ARE NOT VALID FOR VOTING PURPOSES IN INDIANA



These ID'S ARE NOT VALID for voting purposes in Indiana

A photo ID must meet 4 criteria to be acceptable for voting purposes. It must:

NO

- Display the voter's photo
- Display the voter's name, and the name must conform to the voter registration record
- Display an expiration date and either be current or have expired sometime after the last General Election 11/8/2022
- Be issued by the State of Indiana or the U.S. government

Office of the Indiana Secretary of State

www.in.gov/sos

Photo ID Law

What are the requirements under the Photo ID Law?

- Voter's photo must be displayed on the ID 1.
- 2. Voter's name on the ID must conform to the name on the poll book
- 3. Expiration date (current or expired after the date of the last General Election; expiration dates of INDEF also work) 11/8/2022
- issued by the State of Indiana or the US 4. government

Poll worker should NOT be checking for address

Photo ID "Conform" Example


- The voter's name on the Photo ID must conform to the name on the voter registration record
- People commonly use nicknames, middle names, and initials as a substitute for their given first name
 - Robert John Crew . Bob John Crew
 - Robert J. Crew
 - Robert Crew
 - R: John Crew
 - R. J. Crew.

- Bob J. Crew
- Bob Crew
- John Crew
- L Crew.

Conform does NOT mean it needs to match identically

SPLIT PRECINCTS HERE IS A SAMPLE OF A SPLIT PRECINCT IN LAKE STATION

Note: There are split precincts in East Chicago, Gary, Lake Station, Lowell, and Merrillville



(Р	R	Е	-{	5))
x	-		_		- 1	



VOTER'S AFFIDAVIT REQUESTING TO VOTE IN PERSON AT THE POLLS AFTER FAILING TO RECEIVE MAILED ABSENTEE BALLOT State Form 55876 (R / 10-15)

Indiana Election Division (IC 3-11-10-31; 3-11.5-4-18(c))

INSTRUCTIONS: A voter who requested that an absentee ballot be mailed to the voter, but has not received the absentee ballot by election day, may vote in person at the polls upon executing this affidavit.

SS:

STATE OF INDIANA

COUNTY OF _____

TOWNSHIP OR WARD_____

(or Vote Center Official)

PRECINCT _____

VOTER'S AFFIDAVIT REQUESTING TO VOTE IN PERSON AT POLLS AFTER FAILING TO RECEIVE MAILED ABSENTEE BALLOT

I, the undersigned, do solemnly swear all of the following:

(1) I filed an application with the county election board (or county board of elections and registration) requesting that an absentee ballot be mailed to me for the election to be conducted today.

(2) As of today, I have not received the absentee ballot requested in my application.

(3) I request that I be permitted to vote in person at the polls in this election.


 Signature of Voter
 Printed Name of Voter

 SUBSCRIBED AND SWORN TO BEFORE ME, THE DULY ACTING ______ (insert title of precinct election official or vote center official) OF THIS PRECINCT, ON THIS
 (insert title of THE ______ (insert title of DAY OF ______ (insert title of ______)) OF THIS PRECINCT, ON THIS

 THE ______ DAY OF ______, 20 ____.
 Signature of Precinct Election Official

Pn (or

Printed Name of Precinct Election Official (or Vote Center Official)



@ GCU 1049-M

for the 🖾 Primary 🔲 General or Municipal 🔲 Special Election 5/7/2024 and if not called for or delivered within 5 days, return to sender.

(ABS-8)

POSTAGE STAMP HERE (AT LEAST FIRST CLASS MAIL)

NOTE! ALL MATERIALS ENCLOSED IN THE ABS-8 MUST BE SURRENDERED

surrendered

Fail Safe Procedures

What is a fail safe procedure?

✓ Fail safes are procedures in place to help resolve voter eligibility issues at the polls

 $\checkmark\,$ In Indiana, we try everything before issuing a provisional ballot

No one is ever turned away from the polls without receiving a ballot

They are...

- 1. Call the County Election Board for potential Certificate of Error or a Miscellaneous Error
 - If the voter's name is not on the POLL-PAD due to a county error, write information on the EPoll-Pad Errors sheet. Which is on the very last page of the Forms Book
 - 2. EMERGENCY LIST OF VOTERS

3. Use the VRG-4/12 Form

✓ If the voter has moved outside of the precinct but in the same city or town



WHEN A CHALLENGE SHOULD BE ISSUED

It is against the law...

- 1. For a person who is not eligible to vote in the precinct to attempt to cast a ballot.
- 2. For a precinct election official to knowingly fail to challenge an ineligible person.
- 3. For a precinct election official to challenge a voter that the official knows is eligible to vote.

WHO MAY CHALLENGE A VOTER?

- 1. Member of the Precinct Election Board
- 2. A poll clerk only based on questionable signature.
- 3. A challenger appointed by a political party/candidate with proper credentials.

Inspectors

• IF YOU USE ANY PROVISIONAL BALLOTS OR EMERGENCY BALLOTS (THE USE OF EMERGENCY BALLOTS REQUIRES PERMISSION! YOU MUST CALL 219-755-3795.)

•YOU NEED TO SHOW THAT YOU USED THEM BY MARKING ENVELOPE #1 (WHITE ENV.)WHERE INDICATED

ENVELOPE NO. 1

DO NOT SEAL THIS ENVELOPE

TO THE INSPECTOR: Enclose in this Envelope, tally cards and tally tapes, start and vote cards. <u>Fill in</u> <u>the spaces below</u> and have the Precinct Election Board sign officially, and deliver to the Director of the Lake County Board of Elections and Registration with the other returns.

For complete step by step instructions on closing your voting machine refer to the Infinity Folder for your complete check-off list.

*Please verify the serial number on the machine and on the tally cards prior to tallying your machine.

*Use ONE tally card per voting machine.

Use one tany care	i per voung m	achine.	
	THIS ENVELO	OPE CONTAINS	
IN	FINITY TAL	LY MATERIALS	
ZIP LOCK BAG CON	NTAINING	Tally Card(s) On	ly!
Start Card	Vote Card (s)	_(Tuesday Zero Proof tape)	Tally Tape (s)
	ncy Ballots were used nal Ballots were used ING MACHINES PR Mowing VOTING M.	:YesNo OVIDED were used:Yo ACHINES were not used and the	
Attest:		Inspector	
Clerk	Precinct Election Board	Judge	-
Clerk		Judge	-

WHAT PROVISIONAL SUPPLIES GO TO THE PRECINCT?

- SEALED RED PROVISIONAL BAG
 - INSIDE BAG:
 - FORM BOOK
 - SECRECY ENVELOPES
 - BALLOT CARDS
 - OFFICIAL BALLOT
 - PRE-4 PRO-2 ENVELOPE

State F	IDAVIT OF A CHALLE	DF A VOTER BY A CHAL IGT ELECTION BOARD / NGED VOTER 3-11-8-23.5; 3-11.5-4-13.5; 3-11.5-4-		is this an absentee ballot?	(PRE-4)		PRE
voter is entitled to cast a pr	rovisional ballot. Do not use this form	he form, the challenged voter may comp n to challenge a voter at a primary electi PRO-2 PROVISIONAL BALLOT SECU	on due to the voter's part				EN
STATE OF INDIANA,	COUNTY OF						
This voter's name VRG-15 form, or VRG-15 form, or This voter was una This voter is identif This voter is not a This voter is not a	(heart r is not included on the poil list, and is is included on the poil list, but this vir rother 'Fall Safe' procedure. We or declined to present proof of id led on the poil list as required to pre U.S. clitzen. the eighteen (16) years of age or olde	Inane d'vider.) Voter Eligibility – Fail Safe NOT entited to vide by using a "Fail S oler does not currently reside in the pre- Voter Identification voter required by isaw to do sent an additional document that confirm Voter Eligibility - General R	, now offering to vote, is Procedures the procedure. inct, and is NOT entitled on 30. is the voten's identify an tequirements		a VRG-4/12 form or a		1 Cł CO
8. 🔲 This voter's signat.		ervelope affidavit is missing or does not	match the signature on t	e voter's absentee ballot application	, electronic por loca	>	POR
I obtained the info	mation from	(insert name of person(s) supplying info	mation for challenge.)				
		CHALLENGER AFFI	RMATION				
Signature of challeng		t of my knowledge and belief, and understa Printed name Township or ward	nd that making a tase sta	If serving as precinct officer:	Poli Clerk		(USUAI
			FFIDAVIT				
Signature of Official Administer	ing Oath (Inspector, Judge, Poll Clerk, St	was subscribed and swom to before me herit, or Printed Na					0
I swear (or affirm) that the a	ing Oath (Inspector, Judge, Poll Clerk, St	herit, or Printed Na	this day of me and Title			ŀ	0
I swear (or affirm) that the a Signature of Official Administer Absentee Board Member Other	ing Oalh (Inspector, Judge, Poll Clerk, Sł rihan Challenger above)		this day of me and Title			ŀ	0
I swear (or affim) that the is Signature of Official Administer Abserties Board Member Offici STATE OF INDIANA, I, the undersigned, state th 1. that I and o thirth is, 3. that I have been a bona 4. that I and or birth is, 3. that I have been a bona 4. that I and penerally how 5. that I have been a bona 6. that I have been a bona 6. that I have been a bona 6. that I have been a bona 7. that I anglotable, m I moved to my reside 1. that, I data Distable, M	ing Oah (inspector, Judge, Pol Clerk, Si in an Challenger above) COUNTY OF	AFFIDAVIT OF A CHALLE AFFIDAVIT OF A CHALLE GENERAL INFORM (Immidd/yy) to the best of my information (20) days immediately before this elector vote, which is in this elector. is before this elector was at:	this day of me and Tile INGED VOTER INGED VOTER INGED VOTER INGED VOTER INGED VOTER INGED VOTER INGED VOTER				2. (
I swear (or affim) that the a Bignature of Official Administer Absertee Board Member Office STATE OF INDIANA, I, the undersigned, state the 1. that I ama clitzer of the 2. that my date of birth Is, 3. that I have been a bona 4. that I am enerately kno 5. that I have not voited a 4. that I am enerately kno 6. that my present reside (and, if applicable, if I w that complet with IC	ting Oath (inspector, Judge, Poli Clerk, S) than Challenger above) COUNTY OF to be a set of the	AFFIDAVIT OF A CHALLE AFFIDAVIT OF A CHALLE GENERAL INFORM (Inmiddily) to the best of my information (20) days immediately before this electro vote, which is	this day of ne and Tile NGED VOTER ATION and belief. n or I am qualified to vote (mm/db?)y) or portion of this form, I di FFIRMATION	d present proof of identification or ad	ditional documentation		0 2. (VOTE
I swear (or affim) that the is Signature of Official Administer Absertee Board Member Office STATE OF INDIANA, I, the undersigned, state th 1. that i dan a citizen of the 2. that my date of birth is, 3. that I have heren abona 4. that I have not voled a 5. that I have not voled a 6. that I have not voled a 1. that I date not voled a 1. that I	ting Oath (inspector, Judge, Poli Clerk, S) than Challenger above) COUNTY OF to be a set of the	AFFIDAVIT OF A CHALLE AFFIDAVIT OF A CHALLE GENERAL INFORM (Inmiddily) to the best of my information (20) days immediately before this electro vote, which is	this day of re and Tile NGED VOTER LATION and belief. for I am qualified to vote (mwidd)(y) r portion of this term, I di FFIRMATION nd that making a faise stal	d present proof of identification or ad	ditional documentation		2. (

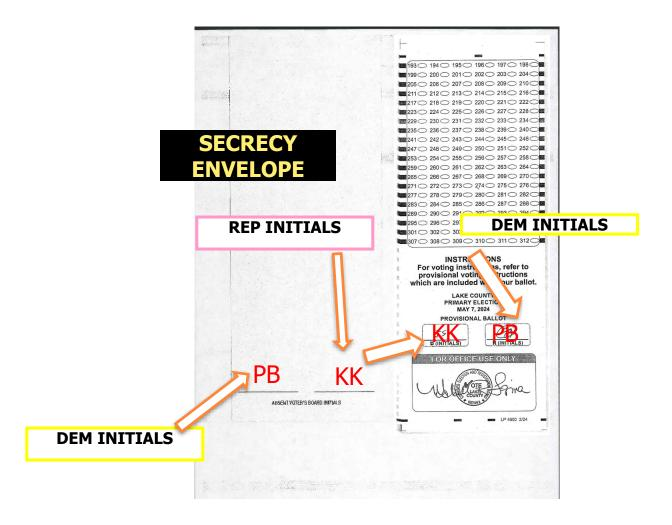
PRE-4/PRO-2 ENVELOPE

1. PERSON CHALLENGING COMPLETES TOP PORTION OF PRE-4

(USUALLY INSPECTOR OR CLERK)

2. CHALLENGED VOTER COMPLETES BOTTOM

4. It is Mandatory that both clerks <u>MUST</u> initial the back of the provision ballot card and secrecy envelope or vote will not count.



5. GIVE VOTER THE PROVISIONAL BALLOT CARD, OFFICIAL BALLOT, SECRECY ENVELOPE AND THE SECURITY ENVELOPE (PRO-2/PRE-4)



Residence Address of Voter (number and street, city, state, and ZIP code):

Telephone number (optional): (_____) ____- - _____

have cast the enclosed provisional ballot at Precinct Name: PRIMARY

STATE OF INDIANA

Name of Voter:

at the (select one)

COUNTY OF

1, (Print your name and address below.)

(PRO-2)

SPECIAL ELECTION

6.VOTER MARKS BALLOT IN SECRET AND SEALS **BALLOT IN PRO-2/PRE-4 ENVELOPE**

7. THE VOTER COMPLETES PRO-2

SIDE OF ENVELOPE.

8.INSPECTOR GIVES VOTER PRO-9, WHICH CONTAINS COUNTY CONTACT INFORMATION AND EXPLAINS **PROVISIONAL BALLOT FOLLOW-UP INFO.**

(Insert date (mm/dd/yy) of election.) Date signed (mm/dd/yy) COUNTY ELECTION BOARD FINDINGS NOTE: Absentee voters voting by mail or traveling board do not complete PRO-2 because the application serves as the voter's response to the challenge The enclosed provisional ballot is determined to be: Valid Invalid due to the following reason: If invalid, this envelope may not be opened, and this ballot may not be counted. Dated (mm/dd/yy): County Election Board

GENERAL

to be held on:

MUNICIPAL

TO THE VOTER

READ CAREFULLY AND FOLLOW THE INSTRUCTIONS BELOW.

TO THE PROVISIONAL BALLOT COUNTERS: After the ballot has been found valid by the county election board, open this envelope carefully. Do not deface or destroy the affidavit or the envelope. Take out the ballot enclosed for processing. If the ballot does not contain the initials of the poll clerks, the ballot shall, without being unfolded to disclose how the ballot is marked, be endorsed with the word "Rejected" and enclosed in State Form PRO-7 envelope.

PRIOR TO VOTING

VRG 4/12 FORM

IF VOTER INFORMS THE CLERK THAT THEY HAVE MOVED, THE **CLERK MUST FIRST VERIFY THAT** THE VOTER HAS MOVED WITHIN THE SAME CITY/TOWN, then the voter must complete a VRG 4/12 and VRG-11. The voter can vote one last time in their old precinct

AFFIDAVIT OF REQUEST TO UPDATE VOTER REGISTRATION AT THE TIME	1
OF REQUESTING A BALLOT	
State Form 28186 (R16 / 8-23)	

(VRG 4/12)

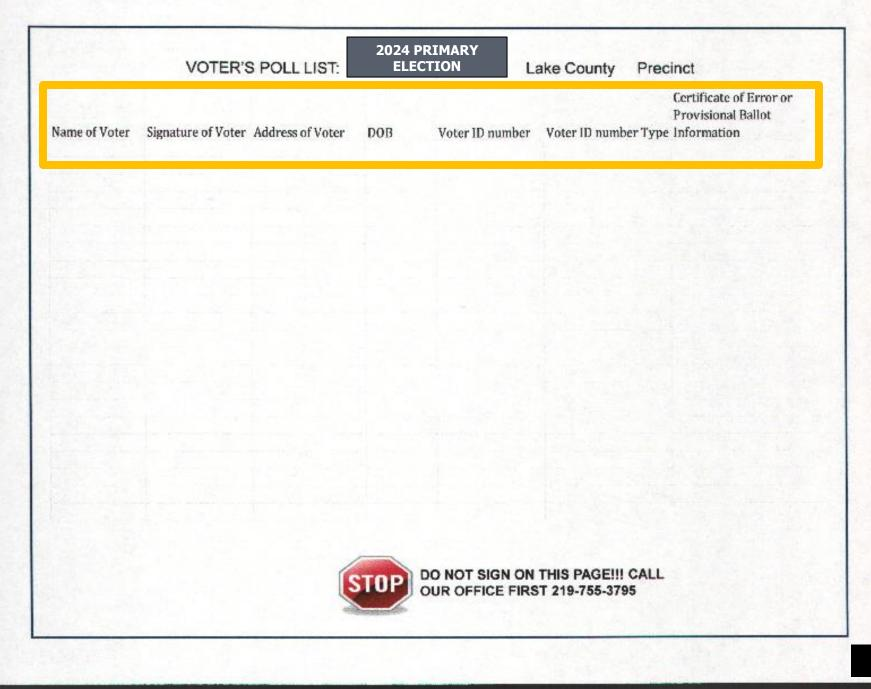
INDIANA ELE	ECTION DIVISION (R				0-12-3.4)		
			INSTRUCTIONS		15		
lucations regarding when to use				LA		_ (insert telephone a	ENT POLY AND A CONTRACT
description of the voters eligible to thich includes an Election Day prec ral affirmation to the poll workers o	tinct election officer, or be	fore Election Day, and	beentee volar board	mamber, Aller	matively, if Box 2, 3, 4	i or 5 apply, the volu	er is permitted to make an
and property of the second	AND IN THE REAL PROPERTY OF	VO	TER AFFIRMAT	ION .	on a barrene was	an a	winner support the
o be eligible to vote using th oerd of <u>LAKE</u> am eligible to vote in this preci	County: 1, the u	indersigned, affirm ti	hat the information	on this affida	vty Election Board, wit is true and com	Precinct Election plete, to the best	Board, or Absentee Vote of my knowledge.
BOX 1: I changed my r on the day (of		20; OR				
BOX 2: I changed my r primary/general/special	election held on the	day	of		, 20	; OR	
BOX 3: In a county using	ng an electronic poll	book, I changed m	y residence from	one (1) ad	dress to another	address within t	he same precinct; OR
BOX 4: In a county usin	g an electronic poil i	book, I changed m	y name and desi	e to update	my voter registra	ation record; OF	1
BOX 5: I still reside at the residence.							
VOT	ER'S NAME, DATE	OF BIRTH, VOTE	RIDENTIFICATI	ON NUMBE	ER AND TELEPH	IONE NUMBER	and the second second
ast Name		First	Carne		Middle Nam	0	Precinct
ate of Birth (mmlddlyy)	Voter Identification Nu	nber				Telephone H	(umber (optional)
	(Indiana issued dhivar's lit provide last 4 digits of sor	conse number, OR state id siel security number, DR si	tale NONE if volar does	nol poseess any	of these documents)		
Are you a citizen of the United Sta	tes of America? 🔲 Yi	es 🗆 No	Will you be	at least eighte	en (18) years of age	on or before election	n day? 🗆 Yes 🗆 No
VOTER'S PREVIOUS	NAME (If voter's m	ame has changed Fist I	l, complete this Suna	section wil	h the voter's na	me before the Middle Nam	voter changed it.) e
CLOTHER STREET	VOTER'S PREVI	OUS RESIDENCE	ADDRESS (II v	oter check	ed BOX 1, 2, or :	3 above)	
Ibeet Address		City / Town		Sinte	ZIP Code	Courty	
				IN		Colorest Charles	
ddress instructions: If reskting in a r roads if not insluded, Example: "	ally or income scale. the sta	Anytown, W or R.R.	nedesed) of toom out	iber, If not res bble Road and	iding in a city or town I County Road 100 M	, write the melling as orth), Anydown, IN."	
Street Address		City / Town		520	ZIP Code	County	
	Norchin of	RRENT MAILING	ADDOERD IN A	IN		Contra L	
Street Address	VOTER S CO	City / Town	ADDRESS II U	State	ZIP Code	County	
ly filing this afficianit, I am request rectinct in the same county) as soo formerly resided be cancelled and	to as the undate is name	had IFI have channed a	residence from one o	ounty to enoth	er county in indiana.	I REQUEST THAT THE THE	sistration in the county when
OTE: This must be substr	ibed and swom to be ourt, member of a bo	fore a person authorian of voter registration	orized to administ ation, precinct ele	er eaths wit ction office	hin Indiana, such r, or absentee voh	as a notary publ	ic, judgo,
	80 - 27 Y Y X X X X X X X X X X X X X X X X X				enter o		
Subscribed and so	worn to before me	e, this	day of			, 20	
My commission expires (mm/da	unnt:	County of Resid	ence:		(Not required if abse	ntee board member	or precinct election officer)
Signature of Person Administer	ring Cath		Printed Name			Title	
				_			

<u>Certificates of Error.</u>

<u>C OF E</u>

ERROR BY COUNTY

If the voter's name is not on the Poll Pad (IPad). Call the County Election Board. 219-755-3795





EMERGENCY BALLOTS ARE ONLY USED FOR COMPLETE AND TOTAL MACHINE FAILURE, NOT BECAUSE OF LONG LINES.

CALL OFFICE FOR AUTHORIZATION TO USE EMERGENCY BALLOTS, AUTHORIZATION NUMBER MUST BE WRITTEN ON ENVELOPE #8.

CLOSING THE POLLS



POLL CLOSING REMINDERS

REMEMBER, ANY VOTER IN LINE AT 6:00 P.M. SHALL BE ALLOWED TO VOTE.

ONCE EVERYONE HAS VOTED AND LEFT THE POLLS

Follow the checklist in the Election Day Handbook.

IMPORTANT REMINDERS:

Machines must be tallied

No precincts can tally machines until all voters have left the building. Be sure

to tally each machine separately, using a new red tally card for each machine.

All machines must be taken apart and put back in their cases.

All ADA signs and equipment are to be placed by the machine. DO NOT BRING ADA OR MACHINES TO THE DROP OFF SITES UNLESS SPECIFICALLY INSTRUCTED Polling places must be returned to their original setup. The Inspector must return all election supplies to the drop off sites with

Judge of the opposite party.

YOU WILL NEED A SEPARATE RED TALLY CARD AND ENVELOPE FOR EVERY VOTING MACHINE YOU HAVE IN YOUR PRECINCT




1.Insert card into panel (this side facing you)
2.Follow displayed instructions.
ALIGN ARROWS

THIS EN	VELOPE UNTIL AFTER CLOSE OF POLLS	2
	<u>6:00 P.M</u> .	
INFIN	ITY: <u>TALLY CAR</u> (<u>RED CARD)</u>	D
	(Insert label)	
Precinct		
Judges Si	gnatures	
	> CIII ® >4+	

LABELED WITH INDIVIDUAL MACHINE NUMBER LABELED WITH ALL MACHINE NUMBERS

REMEMBER





TALLY TAPES

	Prosident of 4.2 02		(1)
	FURUER 035412 (D)-		и 2
	JOBN MICAIN (H/		9
	BOB SARX (L)		3
	aR. 1E-18	Contest T	-
	United to Galactic D	CONTEST 1	5351 0
	Governor And Liberte	cant Governor	310
	J.LL LOND "HOMPBON	(D)	0
	MUTC. DAWIELS (R)		9
	ANDY FORMING (L)		я
	WRITE-IN		3
	lindervotzs: U	Conlest T	otal: B
4	Attorney General		(1)
	LINDA PENCE (D)		0
	GREG ZOLLLIN (R)		- A
	WRECE IN		3
	U dervetos: 0	Contept T	ntai∶ 0
	Superintendant of P	using inst	(1)
	RICHARD E. WOOD (E)	0
		Contest Tar.	el: 3
	Supramo Court Justice	= Diele	
	YES.	0 S DIVENTI	(1)
	PNG		e a
	Undervacos: 3	Contest Tulk	
	IN Court of Appeals -	Varden	0
	YES		6
	NO		a
	Endervorget 3	Contest. Tota	
	INTex Court Sudge - Ct	zhez	(I)
	ותצ		0
	NO		3
	Undervotes: 0	Correst Tota	
	Gencer Twp Assessor		(1)
	YES		U
	80		õ
	Undervotes: 2	Contest Tora	1: 3

PLEASE SIGN HERE PRINT 3 TALLY TAPES ONE TALLY TO RETURN WITH EQUIPMENT ONE TALLY FOR EACH PARTY (DEMOCRAT AND REPUBLICAN)

INSPECTOR AND BOTH JUDGES SIGN

DROP OFF SITES

Gov't Complex A-2nd Fl.,

Saint John – Hobart – Lake Station – Winfield – Tri-Creek Crown Point – Schererville – Merrillville – Cedar Lake Eagle Creek - West Creek

Gary Airport-West Entrance (B Coleman Aviation) Gary – East Chicago - Whiting

<u>Wicker Park (SOCIAL CENTER)</u> Hammond – Highland – Dyer – Munster-Griffith

DROP OFF SITES

Inspectors please have these items ready for drop off:
1.Envelope #1 with Zero Proof tape, Start card, Vote cards & tally tapes inside. Also, insert Zip lock bag containing the Red Machine Tally cards only
POLL PAD AND JETPACK/CRADLEPOINT IN THEIR BOXES THE WAY YOU RECEIVED THEM
STATEMENT OF EXPENSE
Emergency Ballot Envelope #8 if used.
Red Provisional Bag

FOR THE DROP OFF SITES, PLEASE HAVE THE FOLLOWING READY:

STATION #1 - IPAD (POWER ON), CHARGER, AND RED TALLY CARDS (IN ZIPLOC BAG)

STATION #2 - HOT SPOT, WHITE ENVELOPE, AND BLACK BAG

STATION #3 - SIGN PAPERWORK - INSPECTOR/REPUBLICAN JUDGE (BRING A PEN)

STATION #4 - AUDITOR'S OFFICE/PAY CLAIMS/CERTIFICATION OF TRAINING

I do solemnly swear or affirm :

- (1) I will support the Constitution of the United States and the Constitution of the State of Indiana
- (2) I will faithfully and impartially discharge the duties of inspector, judge or poll clerk of this precinct under the law.
- (3) I will not knowingly permit any person to vote who is not qualified and will not knowingly refuse the vote of any qualified voter or cause any delay to any person offering to vote other than is necessary to procure satisfactory information of the qualification of that person as a voter.
- (4) I am now a bona fide resident of the county in which the precinct in which I am to act as a member of the election board is situated and, if required by law, am a qualified voter of that county.
- (5) I will not disclose or communicate to any person how any voter has voted at this election or how any ballot has been folded or marked.
- (6) I am able to read, write, and speak the English language.
- (7) I have no property bet or wagered on the result of this election.
- (8) I am not a candidate to be voted for at this election in this precinct, except as an unopposed candidate for a political party office.
- (9) If I am serving as an inspector, I am not the chairman or treasurer of the committee of a candidate whose name appears on the ballot.
- (10) I am not related to any person to be voted for at this election in this precinct as the spouse, parent, father-in-law, mother-in-law, child, son-in-law, daughter-in-law, grandparent, grandchild, brother, sister, brother-in-law, sister-in-law, uncle, aunt, nephew, or niece of that person, unless that person is an unopposed candidate.
 (11) I was trained as require IC 3-6-6-40.



Thank you for serving as a Poll Worker



LAKE COUNTY BOARD OF ELECTIONS AND REGISTRATION 2293 N MAIN STREET CROWN POINT, IN 46307 219-755-3795 & 219-755-3796